NYSE AMEX	S&P 500	Dow Jones	Nasdaq	Euros	Gold	Crude Oil	30yr Note
2,404.2 -0.37%	1,560.7 +0.61%	14,514.1 +0.81%	3,249.1 +0.14%	0.765 -0.52%	1,592.5 +1.01%	93.450 +1.63%	3.214 -0.99%

THOMSON REUTERS

←WEEKLY CHANGE SHOWN

3-Month Index Trends

Dow Jones 14,514	S&P 500 1,561	Nasdaq 3,249
▲1 week: +0.81%	▲1 week: +0.61%	▲1 week: +0.14%
▲3 months: +10.50%	▲3 months: +10.41%	▲3 months: +9.35%

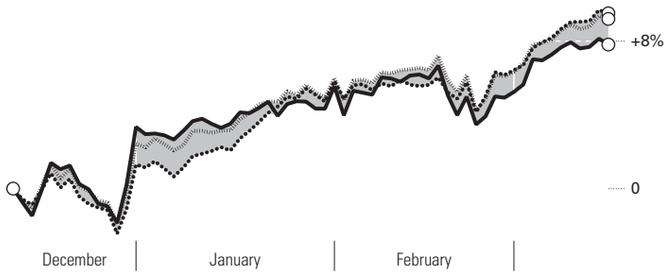

Treasuries

Last 1m ago

Bills		Notes		Bonds	
▼ 1-month:	0.071%	▼ 1-year:	0.142%	▼ 10-year:	1.992%
▼ 3-month:	0.085%	▼ 2-year:	0.252%	▼ 30-year:	3.214%
▬ 6-month:	0.109%	▼ 5-year:	0.833%		

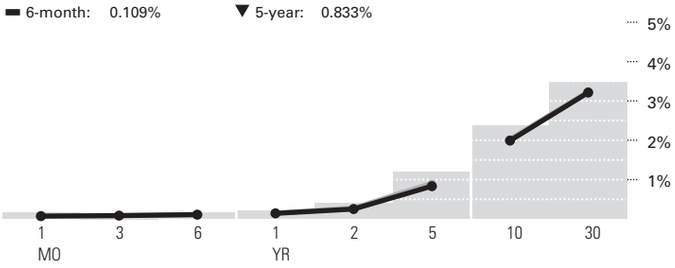

Foreign Exchange

Dollar is stronger when exchange rates rise

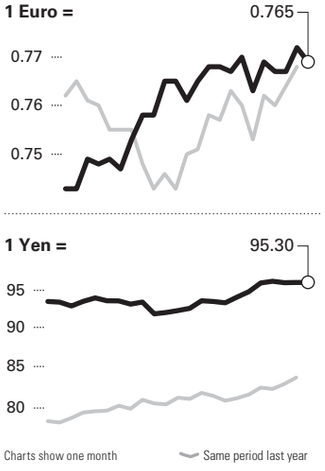

Currency	Last	1 wk	3 mo
Euro	0.77	−0.52%	+0.66%
British Pound	0.66	−1.19%	+6.95%
Japanese Yen	95.30	−0.75%	+14.17%
Swiss Franc	0.94	−1.26%	+2.29%
Danish Krone	5.70	−0.52%	+0.64%
Norwegian Krone	5.76	+0.63%	+2.46%
Russian Ruble	30.59	−0.62%	−0.37%
Malaysian Ringgit	3.12	+0.52%	+2.16%
Brazilian Real	1.98	+1.95%	−4.94%
Canadian Dollar	1.02	−0.88%	+3.45%
Mexican Peso	12.43	−1.52%	−2.33%
Australian Dollar	0.96	−1.64%	+1.48%
Chinese Yuan	6.21	−0.02%	−0.43%
Hong Kong Dollar	7.76	+0.05%	+0.14%
Indian Rupee	54.03	−0.57%	−0.73%
S. Korean won	1,110.6	+1.97%	+3.34%
Thai Baht	29.53	−0.67%	−3.50%
Egyptian Pound	6.78	+0.37%	+9.92%
Israeli Shekel	3.68	+0.11%	−2.72%
Saudi Riyal	3.75	unch.	unch.
South African Rand	9.19	+1.31%	+6.85%
Turkish new Lira	1.81	+0.11%	+1.57%
Singapore Dollar	1.25	+0.08%	+2.30%
New Zealand Dollar	1.21	−0.74%	+2.28%

World Indexes

Index	Last	1 wk	3 mo
Dow Jones Transport	6,272.7	+2.10%	+20.93%
Dow Jones Utility	495.18	+1.37%	+9.77%
S&P Mid cap 400	1,141.8	+0.94%	+14.01%
Russell 2000	952.48	+1.06%	+15.63%
Reuters US 60	14,356	−0.27%	+8.99%
NYSE Energy	13,334	+1.11%	+6.69%
NYSE Financial	5,584.2	+0.99%	+12.57%
NYSE Healthcare	8,688.9	+1.04%	+9.51%
Shanghai comp. CHINA	2,278.4	−1.73%	+5.94%
Nikkei 225 JAPAN	12,561	+2.26%	+28.99%
Bombay SE INDIA	19,428	−1.30%	+0.57%
DAX GERMANY	8,042.9	+0.71%	+5.88%
FTSE 100 UK	6,489.7	+0.09%	+9.59%
RTS RUSSIA	1,537.4	+0.35%	+2.43%
Bovespa BRAZIL	56,869	−2.68%	−4.59%
FTSE MIB ITALY	16,061	−0.88%	+0.96%
IPC MEXICO	42,605	−3.87%	−1.04%
Madrid CATS SPAIN	8,619.1	−0.10%	+7.42%
S&P/TSX CANADA	12,830	−0.04%	+4.34%
Hang Seng HONG KONG	22,533	−2.42%	−0.32%

Active Exchange Traded Funds

Fund name	Last	1 wk	3 mo	1 yr
JPMorg Chase	38.00	unch.%	+17.21%	+7.16%
JPMorg Chase	43.44	−0.69	+14.71%	+9.53%
SPDR S&P 500 ETF	156.73	+0.83%	+10.29%	+11.38%
SPDR Gold Trust	153.68	+0.64%	−6.37%	−4.59%
iShares MSCI	59.75	+0.63%	+6.55%	+8.38%
Morgan Stanley	41.57	−0.02	−0.34%	+1.64%
Morgan Stanley	37.92	−0.55	+4.15%	−1.25%
Morgan Stanley	26.55	unch.%	−2.25%	−0.30%
Morgan Stanley	44.18	+0.48%	+2.26%	−0.53%
iShares MSCI em	43.16	−2.20	−0.51%	−2.22%
Barclays Bk	50.35	unch.%	−0.36%	−1.51%
iShares S&P 500	157.55	+0.81%	+10.36%	+11.56%
ISHARES TRUST	120.40	+0.33%	−1.59%	+2.44%
Ishares Xinhua	37.76	−3.38	−4.02%	−2.83%
ISHARES TRUST	110.11	+0.26%	−1.11%	+0.77%
Vanguard	80.96	+0.86%	+11.07%	+11.90%

Active Stocks

NYSE	Last	1 wk	3 mo	1 yr
Bank of America	12.57	+4.14%	+18.81%	+36.04%
Nokia	3.43	−6.79%	−10.21%	−34.29%
Pfizer	28.02	−0.60%	+11.28%	+27.89%
Ford Motor	13.45	+3.62%	+21.17%	+4.26%
JPMorg Chase	50.02	−0.36%	+16.84%	+11.90%
General Electric	23.44	−1.39%	+8.42%	+16.27%
Wells Far	38.20	+4.66%	+15.23%	+12.12%
AT&T	36.43	−0.68%	+7.12%	+15.14%
Citigroup	47.26	+1.24%	+25.69%	+30.30%
Sprint Nextel	5.81	−1.19%	+4.68%	+107.50%
EMC MA	25.35	+4.32%	+2.55%	−12.62%
America Movil	18.62	−13.15%	−21.57%	−21.76%
HP	22.18	+5.62%	+50.37%	−9.10%
ExxonMobil	89.37	+0.45%	+1.46%	+3.81%
Regions Finl	8.36	+2.58%	+24.78%	+29.81%
Sibanye Gold	5.96	−5.70%	−11.04%	−7.45%
ARMOUR	6.37	−5.21%	−3.48%	−5.49%
Sandridge Energy	5.63	−3.10%	−15.97%	−32.25%
Vale	17.55	−5.80%	−10.91%	−25.86%
NASDAQ Most Active				
Microsoft	28.04	+0.13%	+4.57%	−14.66%
Sirius XM	3.11	−3.12%	+6.87%	+36.40%
Cisco Systems	21.93	+0.44%	+10.40%	+10.12%
Oracle	36.34	+1.76%	+13.70%	+20.89%
Intel	21.38	−0.95%	+4.13%	−22.97%
Micron	9.37	+1.85%	+36.79%	+6.12%
Dell	14.31	+1.06%	+37.20%	−17.52%
RIM Ltd	14.99	+14.78%	+6.77%	+11.45%
Yahoo	22.07	−3.62%	+12.37%	+48.27%
Facebook	26.65	−4.70%	−0.62%	+79.01%
Qualcomm	64.97	−2.51%	+8.60%	−0.36%
Zynga	3.62	+1.40%	+42.52%	−72.28%
Apple	443.66	+2.77%	−12.97%	−24.23%
Groupon	5.39	−1.82%	+9.33%	−69.79%
eBay	50.41	−5.12%	+0.10%	+36.87%
Kraft Foods Gp	50.27	+1.13%	+7.83%	+36.49%
Mondelez Intl	28.41	−0.59%	+9.10%	−25.82%
American Capital	33.12	+2.00%	+9.67%	+12.47%
DIRECTV	54.99	+9.80%	+10.38%	+16.16%

Local Stocks

Most active	Last	1 wk
AB Inbev	95.43	−0.86%
Avid Tech	6.99	+1.16%
Bank of Am	12.57	+3.80%
Benchmark	18.08	−1.15%
Berkshire Hath	102.79	−1.15%
Bristol-Myers	38.96	+1.25%
Cigna	62.63	+0.59%
Compuware	12.05	−0.12%
Con Edison	59.17	+0.63%
Dell	14.31	+0.35%
Dow	33.81	+0.42%
Elbit Systems	39.75	−0.23%
FairPoint Comm	7.68	−1.29%
GT Advanced	2.91	−1.32%
HP	22.18	+1.14%
icad Inc	5.38	+0.37%
Lockheed Martin	92.74	+0.22%
Mercury Systems	7.54	−0.79%
Monsanto	104.24	+0.13%
NiSource	28.28	−0.25%
Oracle	36.34	+0.11%
PC Connection	14.89	−6.65%
Pfizer	28.02	−0.32%
Progress	23.73	+0.04%
Raytheon	57.93	+1.06%
Royal Bk Canada	60.31	+0.12%
Seagate	35.35	−1.50%
State Stree	60.03	+0.13%
Teradyne	16.83	−1.00%
UnitedHealth	54.73	unch.%

S&P 500 Sectors

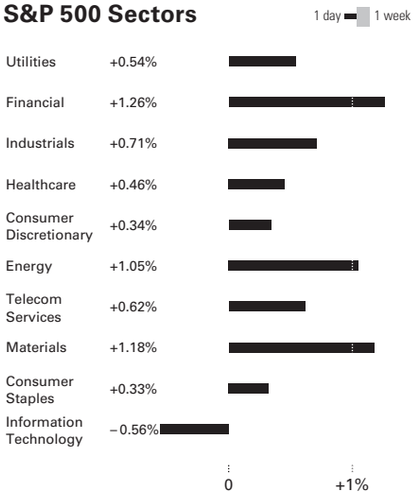

Futures

Energy	Units	Date	Last	1 wk
Crude oil NYM	$/Barrel	Apr	93.45	+1.63%
Natural gas NYM	Mil. BTU	Apr	3.87	+6.70%
Heating oil NYM	Gallon	Apr	2.94	−1.21%
Gasoline NYM	Gallon	Apr	3.16	−1.24%
Ethanol CBT	Gallon	Apr	2.63	+4.66%
Metals				
Gold CMX	$/100 oz.	Mar	1592.50	+1.01%
Silver CMX	¢/5000 oz.	Mar	28.82	−0.32%
HG Copper CMX	¢/25,000 Lb.	Mar	3.51	+0.47%
Platinum NYM	$/50 oz.	Apr	1592.40	−0.59%
Palladium NYM	$/100 oz.	Apr	774.55	−0.78%
Agricultural				
Soybean CBT	¢/5000 BSL	May	1426.00	−5.47%
Corn CBT	¢/5000 BSL	May	717.00	−1.14%
Oats CBT	¢/5000 BSL	May	401.75	−0.62%
Wheat CBT	¢/5000 BSL	May	723.00	+4.78%
Rice CBT	$/2000 CWT	May	14.68	−2.94%
Cocoa CSC	$/10 Tonne	Jul	2129.00	+0.42%
Coffee CSC	¢/37500 Lbs	Jul	1.40	−2.64%
Sugar NYM	¢/112000 Lbs	May	0.19	+0.75%
Feeder cattle CME	¢/50000 Lbs	Mar	136.68	−1.65%
Live cattle CME	¢/40000 Lbs	Apr	125.78	−1.39%
Lean hogs CME	¢/40000 Lbs	Apr	79.68	−2.86%

Home Loan Rates

Mortgage rates	Last	1 w ago
15yr fixed mortgage	2.92%	2.89%
30yr fixed mortgage	3.72%	3.64%
15yr fxd jumbo mtg	3.46%	3.49%
30yr fxd jumbo mtg	4.15%	4.13%
5/1 ARM	2.71%	2.71%
5/1 jumbo ARM	2.96%	2.95%
Home equity loan rates		
$30K HELCO FICO	4.78%	4.76%
$50K HELCO FICO	4.40%	4.33%
$75K HELCO FICO	4.34%	4.32%
$30K home equity FICO	6.25%	6.28%
$50K home equity FICO	6.00%	6.00%
$75K home equity FICO	5.96%	5.96%

Other Rates

Bank CD rates	Last	1 w ago
6 months CD	0.37%	0.38%
1 year CD	0.55%	0.57%
2 year CD	0.69%	0.71%
5 year CD	1.22%	1.23%
Auto loan rates		
36m new car loan	2.58%	2.58%
48m new car loan	2.65%	2.65%
60m new car loan	2.51%	2.51%
36m used car loan	2.87%	2.87%
Money market rates		
Money market account	0.47%	0.47%
$10K Money market account	0.50%	0.49%

Rates provided by bankrate.com, www.bankrate.com

Largest Mutual Funds

	1 yr
PIMCO:Tot Rtn INST	8.1%
American Funds Gro A	15.3%
American Funds CIB A	11.6%
American Funds CWGI A	14.3%
Fidelity Contrafund	11.2%
Vanguard T Stk Idx INV	15.0%
American Funds Inc A	12.9%
American Funds ICA A	13.4%
Vanguard 500 Index INV	14.5%
Vanguard Instl Indx INST	14.7%
American Funds EuPc A	10.7%
American Funds Wash A	14.7%
Dodge & Cox Stock	21.1%
Dodge & Cox Intl Stock	14.5%
American Funds NPer A	15.5%

Best Mutual Funds

	1 yr
Fidelity Sel Bio Tech	38.5%
Fidelity Adv Biotech I	38.2%
Fidelity Adv Biotech A	37.9%
Fidelity Adv Biotech T	37.4%
Rydex:Biotech INV	36.6%
Rydex:Biotech ADV	36.0%
Legg Mason Inv:Opp INST	35.9%
Legg Mason Inv:Opp C	34.6%
Franklin Str:Bio Disc A	34.0%
Fidelity Sel Mltimedia	32.5%
Aegis Value Fund	32.1%
ProFunds:UltraSm-Cap INV	32.1%
T Rowe Price Hlth Scienc	31.2%
ProFunds:UltraMidCap INV	30.5%
Fidelity Sel Cnst&Hous	30.2%

Mutual Funds by Category

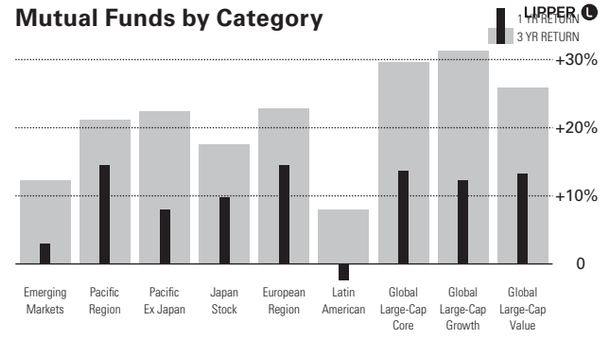

Infographics designed and produced by Custom Flow Solutions, LLC

Financial data provided by Thomson Reuters